

### BLINDS + GLASS ENTRY DOORGLASS




# THE BEST-SELLING BLINDS BETWEEN GLASS

AVAILABLE FOR ENTRY DOORS

ODL Blinds + Glass Entry Doorglass brings an updated look, feel, and finish to your entryway while keeping the same benefits of maintenance-free light and privacy control of enclosed blinds.

This latest design combines **easy operating effort** and **long-lasting reliability** that continues our 20-year history of building the best-selling blinds between glass in the industry.




# **EASY TO OPERATE**

The levels of light and privacy in your home are yours to control using our **EasyGlide Operator** which slides along the Ergo Track using Sure Connect Magnets.

The ergonomically placed operator lets you raise, lower and tilt your blinds the entire length of the doorglass with only the slightest movement. No reaching or stooping is needed to adjust the blinds. An innovative design results in stacked blinds that take up the smallest of space at the top of the doorglass when fully opened.



Control light and privacy with our EasyGlide Operator



# LIGHT AND PRIVACY CONTROL

Whether you're looking to enjoy the outdoors or need to turn off the outside world, the perfect levels of light and privacy are yours to control. Our superior **EasyGlide System** allows our blinds to tilt completely closed, keeping you safe from prying eyes and unwanted light. The full privacy channels eliminate light gaps, shadows, and sunlight glare.



No more light leaks with Blinds + Glass Entry Doorglass




# **LOW MAINTENANCE**

Since our blinds are enclosed between two panels of glass, you never need to dust which decreases allergens in your home. Even with repeated use, our enclosed blinds retain their new look—unlike exposed blinds that can become bent or tangled over time.

Blinds + Glass Entry Doorglass carries a **20-year warranty** on blinds, glass seal and operator for a long-term performance in your exterior door.



No more bent or tangled blinds



## **SAFETY**

Blinds + Glass is leading the industry in enclosed blinds that reduce the safety risk for children and pets. With no dangling cords, our blinds have received two certifications from the Window Covering Manufacturers Association and Parents for Window Blind Safety. Both organizations strongly urge parents to use window coverings without accessible cords in homes with children. In addition, all our enclosed blinds are offered in tempered safety glass.







## **ATTENTION TO DETAIL**

We prioritized style and design by offering six colors and paid attention to aesthetic details, such as covering the cords with a bottom rail and matching all the visible components so the colors of your entry door blinds will always coordinate with your décor.

Choose from an Evolve®, ZEEL®, Aluminum Impact Rated, or **Keystone** doorglass frame\* to complement your home's architecture, whatever the style.






ZEEL Doorglass Frame Doorglass Frame



Aluminum Impact Rated Doorglass Frame



Keystone Impact Rated Doorglass Frame





#### WHITE STANDARD COLOR



22x36 Evolve ZEEL Aluminum Impact Keystone



20x36 Evolve Aluminum Impact Keystone



22x48 Evolve ZEEL



22x64 Evolve ZEEL Keystone



Aluminum Impact





20x64 Evolve ZEEL Aluminum Impact Keystone



14x64 Standard Aluminum Impact Keystone .









22x64 Evolve ZEEL



20x64 Evolve ZEEL





ZEEL



ZEEL



22x80 Evolve ZEEL Aluminum Impact Keystone .



20x80 Standard Aluminum Impact Aluminum Impact Keystone



14x80 Standard Keystone



8x36



8x64

Evolve ZEEL





Evolve ZEEL ZEEL Aluminum Impact Aluminum Impact Keystone

8x80 Evolve Keystone

22x80 Evolve ZEEL

8x64 Evolve

Evolve

15



#### SLATE GRAY PREMIUM COLOR



22X36 Evolve ZEEL Aluminum Impact Keystone



20x36 Evolve



22x64 Evolve ZEEL Aluminum Impact Keystone



20x64 Evolve ZEEL Aluminum Impact Keystone

#### ESPRESSO PREMIUM COLOR





22x36

Evolve ZEEL





Evolve



Evolve ZEEL



20x64 Evolve ZEEL



22X80 Evolve ZEEL Aluminum Impact Keystone



8x64 Evolve ZEEL



8x80 Evolve ZEEL Aluminum Impact Aluminum Impact Keystone



22x80\* Evolve ZEEL



20x80\* Standard

\*80" blinds have a dual operator that controls the raise, lower and tilt function.

odl.com/blinds



#### SAND PREMIUM COLOR



22x36 Evolve ZEEL



**20x36** Evolve



**22x64**Evolve
ZEEL



**20x64**Evolve
ZEEL

#### SILVER MOON PREMIUM COLOR





22x36

Evolve ZEEL



Evolve



Evolve

ZEEL



Evolve ZEEL



22x80\*
Evolve
ZEEL



20x80\* Standard



22x80\*
Evolve
ZEEL



20x80\* Standard

# UPDATE YOUR SHOWROOM WITH A BLINDS + GLASS ENTRY DOORGLASS DISPLAY

Contact your Sales Representative for details.



6-Color Half Light Display in a ZEEL frame



White Full Light Display in a ZEEL frame



odl.com/blinds

